# Vienna in Figures

### Wiener Melange - Who lives where in Vienna?

Residential mix by place of birth – Vienna, rest of Austria and abroad – in Vienna, 1 January 2018

Vienna is a diverse city with respect to the place of birth of its population: a little less than 50% are born in Vienna, about a third is foreign-born while the rest (17%) is born in other provinces of Austria. The maps show the residential mix and concentration of the three groups in 23 municipal districts and 250 census districts of Vienna.

#### Methodology

The ternary colour-coded maps are based on the tricolore colour scheme developed by Jonas Schöley & Ilya Kashnitsky. Tricolore maps visualise ternary compositions, in this case three categories of province/country of birth of the population of Vienna, 1 January 2018.

RESIDENTIAL MIX AND CONCENTRATION

#### 1 Vienna Melange Innere Stadt (1st district) is closest to the city's overall average

Vienna-born: 46.4% Born in other Austrian provinces: 18.9% Foreign-born: 34.7%

#### 2 Highest share of Vienna-born population Donaustadt (22<sup>nd</sup> district)

Vienna-born: 58.4% Born in other Austrian provinces: 14.4% Foreign-born: 27.2%

## 3 Highest share of population born in other provinces of Austria

Neubau (7<sup>th</sup> district)

Vienna-born: 36.5% Born in other Austrian provinces: 26.8% Foreign-born: 36.6%

#### 4 Highest share of foreignborn population Rudolfsheim-Fünfhaus

Vienna-born: 34.8% Born in other Austrian provinces: 16.8% Foreign-born: 48.4%

1 Vienna Melange

Vienna-born: 46.7% Born in other Austrian

Foreign-born: 36.9%

**born population**Vienna-born: 72.2%
Born in other Austrian

provinces: 14.4% Foreign-born: 12.9%

Vienna-born: 33.7% Born in other Austrian

provinces: 27.5% Foreign-born: 38.8%

Austria

provinces: 16.4%

average

i.e. closest to the city's overall

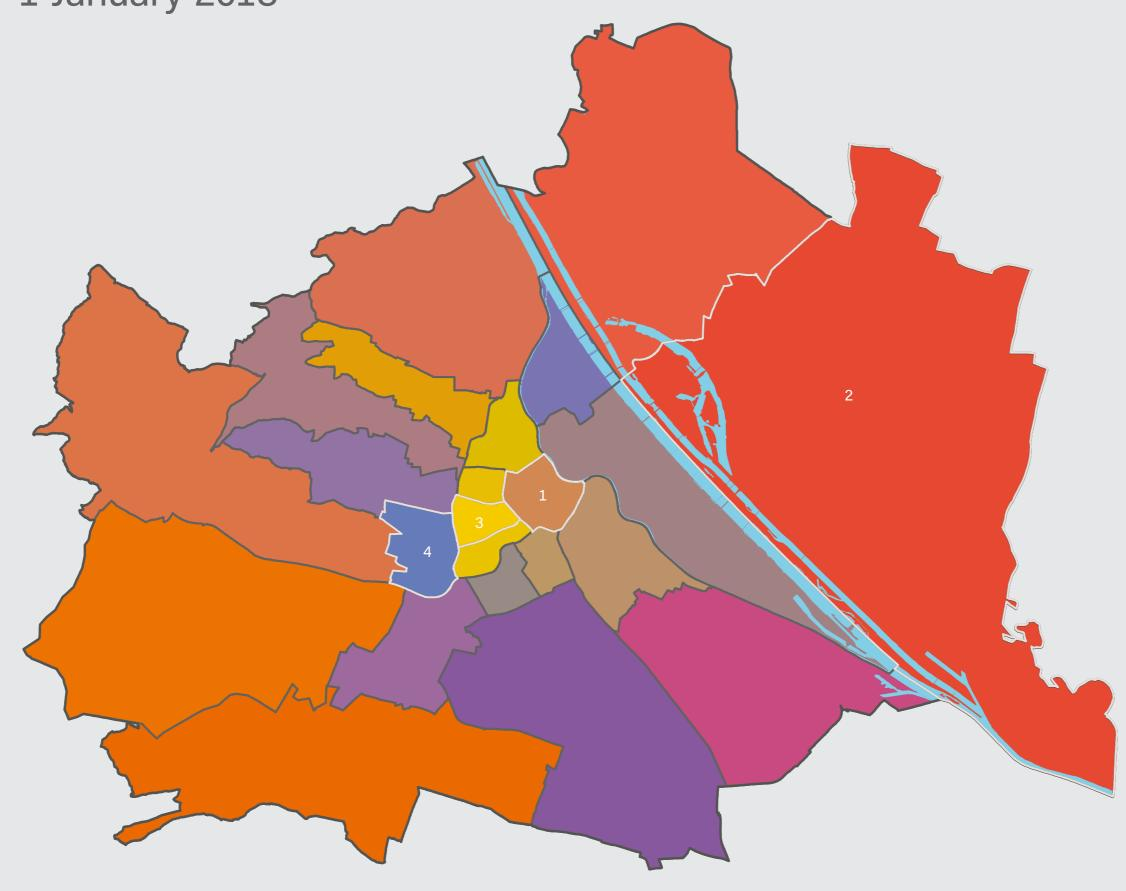
2 Highest share of Vienna-

3 Highest share of population

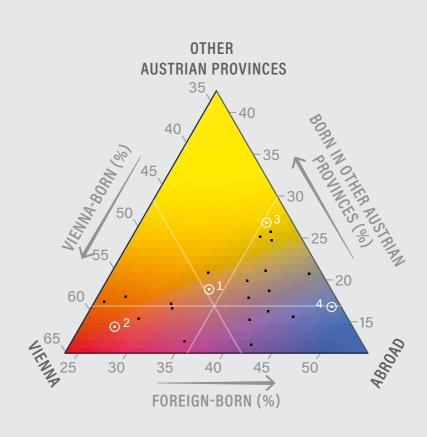
born in other provinces of

(15<sup>th</sup> district)

Residential mix in 23 municipal districts of Vienna, 1 January 2018

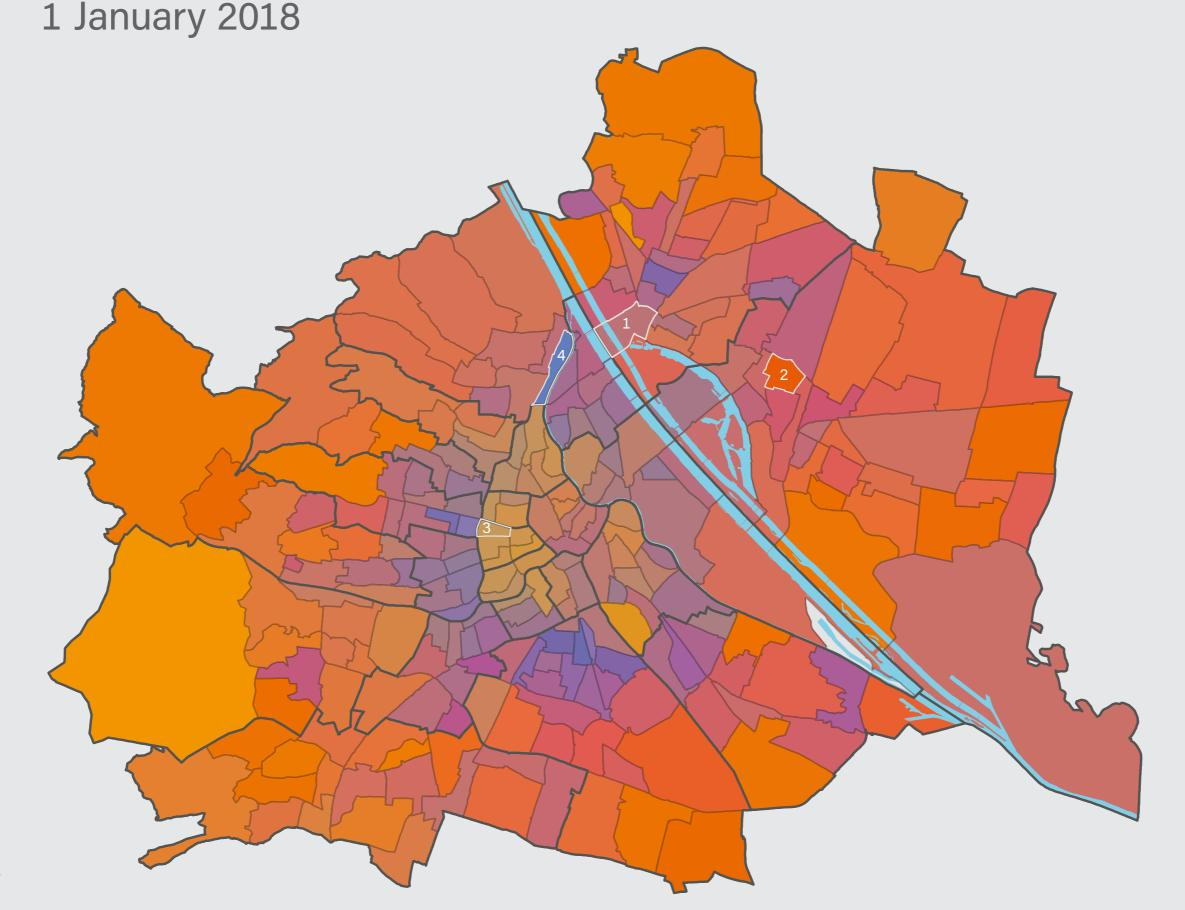


SHARE OF RESIDENTIAL POPULATION BY PROVINCE/COUNTRY OF BIRTH IN VIENNA'S MUNICIPAL DISTRICTS, 1 JANUARY 2018

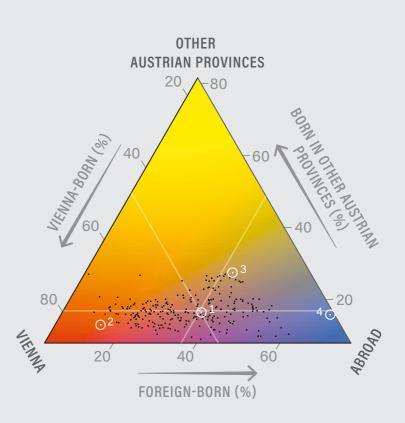


Vienna total:
Vienna-born: 46.9%
Born in other Austrian
provinces: 16.9%
Foreign-born: 36.2%

Residential mix in 250 census districts of Vienna,



SHARE OF RESIDENTIAL POPULATION BY PROVINCE/COUNTRY OF BIRTH IN VIENNA'S CENSUS DISTRICTS, 1 JANUARY 2018



Vienna total: Vienna-born: 46.9% Born in other Austrian provinces: 16.9% Foreign-born: 36.2%

www.statistik.wien.at

4 Highest share of foreignborn population\*
Vienna-born: 16.0%

Born in other Austrian provinces: 15.8% Foreign-born: 68.2%

\*Outlier area: a low number of population plus residential homes for students and refugees